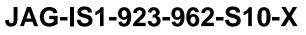


ISLI Series Single Stage Coaxial UHF Isolator 923-962 MHz





JAG coaxial isolators offer excellent performance in a compact rugged package. Quality components ensure good isolation with low insertion loss over their full operating temperature range. These isolators come equipped with a variety of load terminations. JAG ISLI series coaxial isolators offer a broad selection of frequency ranges and bandwidth from 132MHz-18GHz and from 1% to full bandwidth. Applications of these isolators range from military to space to commercial and are available in high power versions with connector options from N type to SMA. Other options available are integral attenuators and custom designs.

Electrical Specifications		Mechanical Specifications		Environmental
Model JAG-IS1-923-962-S10-X		Model JAG-I	S1-923-962-S10-X	Model JAG-IS1-923-962-S10-X
Frequency Range (MHz) 923-962 *	Note 1	Height inches	(mm) 2.36 (60)	Temperature Range -30-degC to +75-degC
Bandwidth @ 1.25:1 VSWR or Better (MHz) 3	39	Width inches	(mm) 1.38 (35)	Notes: 1. Specify model number and exact frequency when ordering 2. Reverse power ratings for isolators are determined by load size with a
Maximum Input VSWR 1.25:1		Depth inches	(mm) 0.787 (20)	
Maximum FWD Input Power (Watts) 150		Weight Ib (kg)	2 (0.91)	
Maximum REV Input Power (Watts) 100		Mounting Systems 19-inch rack mount Cavity Plate		 maximum going up to 100W Replace the X in the model number for optional loads as follows: S = Standard load (default)
Maximum Insertion Loss (dB) 0.35				
Minimum Isolation (dB) 22 *	Note 2	Cabinet 15 = 15W load Customized 30 = 30W load	 15 = 15W load 30 = 30W load 	
Nominal Impedance (Ω) 50		Termination (default) SMA-f		 60 = 60W load 100 = 100W load
Optional Load Sizes (Watts) 15 *	Note 3	Termination (optiona	N-f(m)/ SMA-m	
	*Note 3	Case Code	IC04	Example: JAG-IS1-923-962-S10-15 (comes with a 15W load)
	Note 3 Note 3			

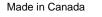
* This is a general representation of what the actual product may look like.

Dated: September-17-2014

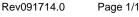
Issue: 1

Electromagnetics

RF EMI Engineering Technology 26-1750 Creek Way Burlington, Ontario L7L 7E2 Canada Email: info@jagelectromagnetics.com Web: www.jagelectromagnetics.com Tel (905)-635-7437 Fax (905)-332-8093



Copyright © JAG Electromagnetics



JAG's dedication to continuous Research & Development will result in product improvements as they evolve.